

Stay Ahead of the Curve with the Ultimate

Angular 16



Angular 16 Course Mission

SevenMentor Institute leads the way in providing cutting-edge IT Training and Skill Development across India. We have strived to establish an ideal learning atmosphere at all our training centers. We prepare our students to become dependable future professionals. Our institute aspires to promote universal access to learning for students. To achieve our mission of promoting better learning we invite all students to enroll in our Angular 16 Course. Join us today to make a fulfilling career in the Development sector.



Angular 16 STATISTICS:



85%

Websites have some form of Angular 16 based Applications

34%

Year on Year Growth For All Angular 16 Jobs

Learn Angular 16 and Be in Demand Always!

In today's rapidly evolving Tech Industry, being a skilled Angular 16 is a valuable asset. There is an unprecedented requirement of all rounders and dynamic developers in the website building domain. Angular 16 is the latest and most powerful version of the Angular framework, and it's the key to staying in demand as a Angular Developer. By mastering Angular 16, you can ensure your skills remain relevant and sought after in the ever-evolving world of Angular Development.



Become an Omnipresent

Angular 16!



Becoming really good at using Angular 16 is a big aim for any web developer. If you want to be super skilled in this newest version of Angular, you'll have to be dedicated to always learning and becoming really good at this powerful front-end framework. Angular is famous for being versatile and widely used in web development. Many developers use it to create dynamic, responsive, and feature-rich web applications.



Start Learning to Start Applying:

Gain practical Angular 16 experiences through well designed courses, latest tools and excellent teachers.







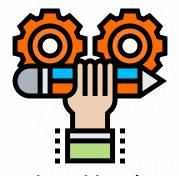
Flexible Scheduling



Hands-On Learning



Mock Interview Sessions



Real-World Projects



Career Support



Comprehensive Curriculum



Lifetime Access

Angular 16 Introduction

- A. Introduction to Type Script
- B. A Conceptual Overview of Angular16
- C. Installing Gitand Node
- D. Creating Your First Component Using the Angular CL

Creatingand Communicating Between Components

- A. Creating Your First Data-bound

 Component
- **B.** Using External Templates
- C. Communicating with Child

 Components Using @ Input
- D. Communicating with Parent

 Components Using @Output
- E. Using Template Variables to Interact Child Components
- F. Styling Components
- G. Exploring Agular's CSSE ncapsulation

Exploring the New Template Syntax

- A. Interpolation, Property Bindings, and
- **B.** Expressions
- C. Event Bindings Statements
 Repeating Data with ng For

- D. Handling Null Values with the Safe-Navigation Operator
- E. Hiding and Showing Content with ng If
- F. Hiding Content with the [Hidden] Binding
- G. Hiding and Showing Content with ng Switch
- H. Styling Components with ng Class
- I. Styling Components with ng Style

Creating Reusable Service

- A. Introduction
- B. Why We Need Services and

 Dependency Injection Creating Your

 First Service

Routing and Navigating Pages

- A. Adding Multiple Pages to Your App
- B. Adding Your First Route
- C. Accessing Route Parameters
- D. Linking to Routes
- E. Navigating from Code
- F. Guards

Collecting Data with Forms and Validation

- A. Introduction
- B. Using Models for Type Safety
- C. Creating Your First Template-based Form
- D. Using the Data from Your Templatebased Form Validating
- E. Template-basedForm Validating
 Reactive Forms

Pipes

- A. Using Built-in Pipes
- **B.** Creatinga Custom Pipe
- C. Sorting and Filtering Overview
- D. Creatinga Filtering Display Filtering Data

Dependency Injection

- A. Using Third Party Global Services
- B. The Problem
- C. Angular Dependency Injection Lookup
- D. Usingthe @Inject Decorator Theuse

 Class Provider
- E. Required Inputs-sameaslike@ input decorato

View Child

A. Types of view child()

Communicating with the Server Using HTTP, Obser vables, and Rx

- A. Moving Data Storage to Server
- B. Listening to Resolved Data Changes
- C. Using Query string Parameters
- D. Integrating Authentication with the Server-using NodeJS
- E. Saving User Data to the Serve

Deployment Projects Micro Front-end Architecture-Using NodeJS Introduction part



Your Success Is Our Priority:

Every student at **SevenMentor** gets personalized guidance, Mentorship, and ample opportunities to address individual questions and concerns. All our sessions are designed to be engaging, interactive, and tailored to your learning pace, ensuring you grasp each concept with clarity.



Pooja Ghodekar

Full Stack Trainer (SevenMentor & Training Pvt. Ltd.)

A passionate trainer having 6 plus years of experience in Java Full stack technologies with a comprehensive understanding of both front-end and back-end technologies, she provides in-depth training and mentorship to nurture the next generation of full stack developers. Her commitment of staying up to date

with the latest industry trends and best practices ensures that her studentsreceive the most relevant and up-to-date education in the field.



Sonal Vanarse (Web Full Stack Trainer)

Professional Software developer trainer with over 9 years of industry experience in Full stack technologies (MERN, MEAN, UI/UX). Have strong Jeal of staying up to date with the latest technology trends across the industries. Her unique teaching pedagogy helps the student to learn the best practices being followed in software industries. Trained more than 3000 students and contributed into their career success.



Dharmaraj Pawale

Sr. Technical Trainer
(SevenMentor & Training Pvt. Ltd.)

Dharmaraj has expertise in retail as well as corporatetraining in Java Full Stack, MEAN Stack, MERN Stack, Hadoop-Big Data, Spark. Hehas extensive 19+ years experience in both Software Training and Development. He has trained more than 10000+ students and corporate professionals in India aswell as overseas. He is also Salesforce Certified Administrator. His area of expertise lies in both Frontend as well as Backend Technologies. Frontend technologiesinclude HTML5, CSS3, Bootstrap, JavaScript, React & Redux, Angular and Backend Technologies include Java, Servlet & JSP, RESTful Web Service, HibernateJPA, Spring, Spring Boot, MicroService, Node JS, Express JS, RDBMS Databasessuch as MySQL, Oracle SQL, PL/SQL, NoSQL Databases such as MongoDB



THINGS THAT SET US APART FROM THE REST:

SevenMentor prepares you well so that you can embark on a rewarding career in Angular 16 through our training.



Hands-On Projects: Gain practical experience by working on realworld projects, building a robust portfolio that will impress potential employers.



Career Support: We're dedicated to your success! Benefit from career guidance, resume building, interview prep, and job placement



Flexibility: Our flexible schedule options allow you to learn at your own pace, making it perfect for both beginners and experienced developers looking to upskill.



Community: Join a vibrant community of like-minded learners, where you can collaborate, share ideas, and network with peers.

Our Students are at reputed Tech Companies

































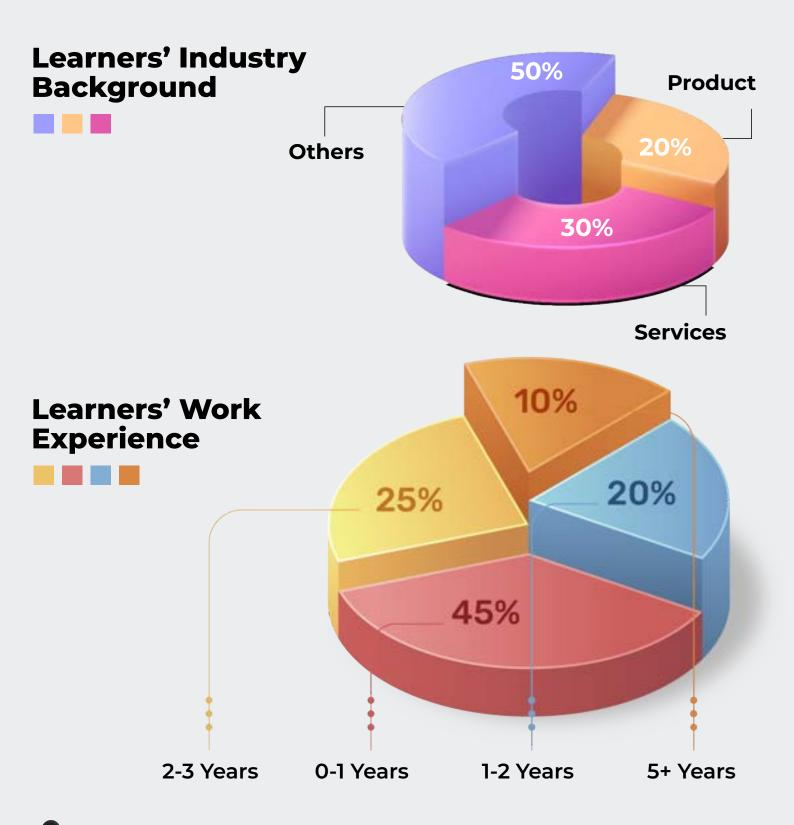






Success is around the corner!

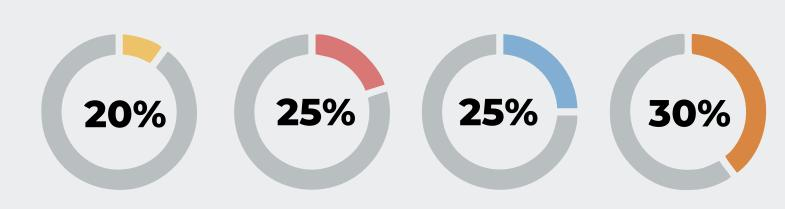
Consider the potential earnings and opportunities that a career in Angular 16 can offer. With Angular 16 you'll be well-positioned to secure a job that provides you with a stable and potentially prosperous future.





Learners' Expertise





Begin Your Journey Towards Better Future:

The global Angular 16 vacancies will grow by 55% and generate 4 million new jobs by 2030.

The global vacancies for Angular 16 will grow by 55% and generate 4 million new jobs by 2030.



Affordable Training without Compromise:

We understand that pursuing your dreams in App and Angular 16 Developer shouldn't be a financial burden. That's why we've made afford ability a cornerstone of our Angular 16 Course. We believe that quality education should be accessible to everyone, and we've structured our program to reflect this commitment. Our Angular 16 Course takes you on an exciting journey but at a substantially low price.

How to become a great Angular 16?

- Enroll at SevenMentor Institute
- Get hands-on training from experienced teachers
- Receive Industry-recognized Angular 16 Certification
- Work for leading MNCs through our on-campus interviews



Success is Just a Call Away!

So if you are ready to code your way to success?

Enroll now at SevenMentor and unlock your potential as a Angular 16 Developer. Our counselors are a call away and they will be more than happy to talk with you. Anyday, Everyday, we are there for you!

Request For Call Back

